

#### **Indian Institute of Information Technology Bhopal**

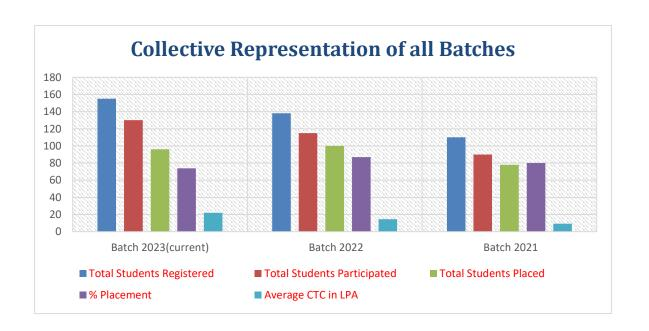
#### **Training and Placement Cell**

Date: 28-10-2022

# **Our Placement Speaks**

## **Batch-Wise Placement Summary**

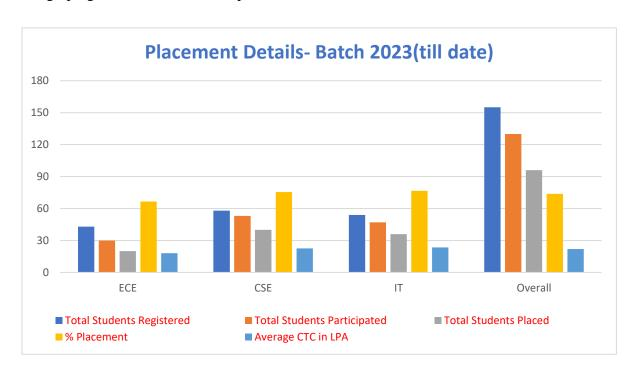
Batch	Total Registered Students	Total Students Participated	Total Students Placed	% Placement	Av. CTC in (LPA)
2023(Current)	155	130	96(till date)	73.84%	21.94
2022	138	115	100	86.95	14.5
2021	110	90	<mark>78</mark>	80	9.26



## Batch 2023 (till date)

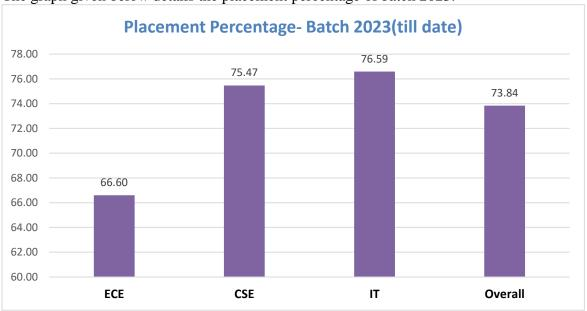
Branch	Total Students Registered	Total Students Participate d (Approx.)	Total Student Placed	% Placement nt	Aver age CTC (LPA)	Male	Female
Electronics & Communication Engineering	43 M	30 M	20	66.6%	18.03	20	No Female Candidate e
Computer Science & Engineering	58= 49 M + 9 F	53	40	75.47%	22.56	34	06
Information Technology	54 = 46 M+ 8 F	47	36	76.59%	23.42	29	07
Total	155	130	96	73.84%	21.94	83	13

The graph given below shows the placement details of Batch 2023.



- The highest package offered to student of 60 LPA by Cred.
- The second package offered to student of **52 LPA** by **Cred**.
- Third highest package offered to 23 students of 45.5 LPA by Amazon.
- Median Package offered to students 12 LPA.

The graph given below details the placement percentage of batch 2023.

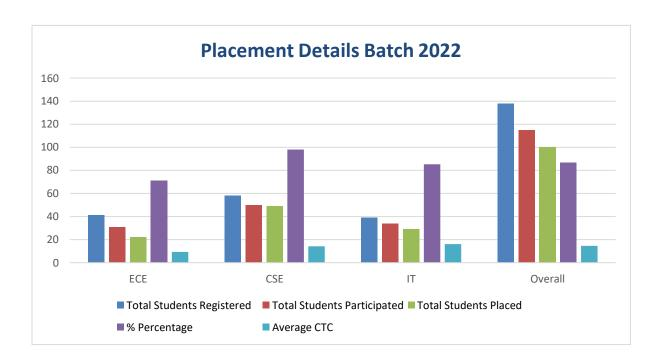


#### Batch 2022

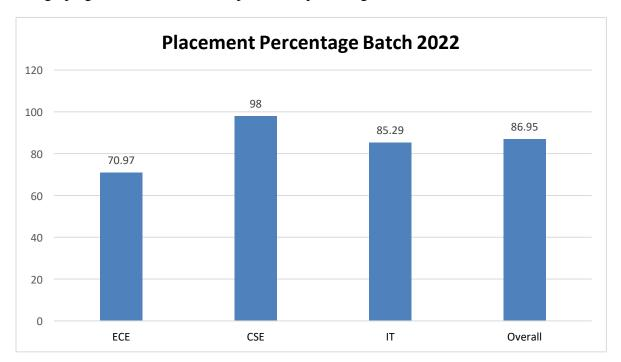
Branch	Total Students Registered	Total Students Participat ed (Approx.)	Total Students Placed	% Placeme nt	Aver age CTC (in lakh per annum)	Male	Femal e
Electronics & Communication Engineering	41=40 M + 1F	31	22	70.97	9.34	21	1
Computer Science & Engineering	58=53 M + 5 F	50	49	98.00	14.18	44	5
Information Technology	39 =34 M + 5F	34	29	85.29	16.06	24	5
Total	138	115	100	86.95	14.5	89	11

- The highest package was offered to 1 student of **58 LPA** by **Atlassian**.
- Second highest package offered to 2 students of 46 LPA by Microsoft.
- Third highest package offered to 14 students of 30 LPA by Tekion.

The graph given below shows the placement details for 2022 pass-out batch students:



The graph given below details the placement percentage of Batch 2022.



## Companies conducted placement drives for Batch 2022 at IIIT Bhopal

S. No.	Name of Company			
1	Codenation			
2	Jivox			
3	Geeksforeeks			
4	Impetus			
5	Dequode			
6	Publicis Sapient			
7	Josh Technology			
8	Deltax			
9	Infosys			
10	Freecharge			
11	Persistent			
12	Virtusa			
13	MAQ software			
14	Hexaware			
15	Sensen AI			
16	Observe.AI			
17	L&T Infotech			
18	GEP			
19	EBIW			
20	Infoedge			
21	Mathworks(2022)			
22	CISCO			
23	Mathworks(2023)			
24	Nirvana			
25	Capegemini			
26	Vassarlabs			
27	Optum UHG			
28	Evosys			
29	Nvidia			
30	Cognizant			
31	Wipro			
32	Accenture			
33	Openfive			
34	Accolite			
35	BIMA express			
36	Mechlin software			
37	Apisero Global Integration Solution			
38	V360			
39	Ericsson			
40	CGI			
41	Tejas			
42	FIS University Program			
43	Zensar			

44	Truechip (for ECE only)
45	ComViva
46	Thales
47	Airtel Wynk
48	TCS
49	Episource
50	Cogoport
51	Bugsmirror
52	Wiley mthree
53	Thought Genesis
54	Navyug
55	Grey Orange-6
56	Jio Platforms Limited
57	Rxlogix
58	EXL
59	Ritwik Software
60	Falkonry
61	Tekion
62	Zycus
63	IndiaMart
64	Openfive (2 <sup>nd</sup> drive)
65	Instabase (for Girls only)
66	HCL
67	Nagarro
68	McKinley & Rice
69	Claver Tap
70	Josh Technology (JTG) (2 <sup>nd</sup> drive)
71	Cogneau Systems Private Limited
72	Informatica
73	Synopsys
74	InRise
75	Brigosha
76	Innominds
77	Newgen
78	Sciative
79	HCL
80	Intellicus
81	ITC Infotech
82	Publicis Sapient (II)
83	Virtusa
84	Accolite Digital
85	OneCode
86	RMSI
87	Microsoft
88	Flairsoft Inc.
89	Logic Fruit
90	Cogneu

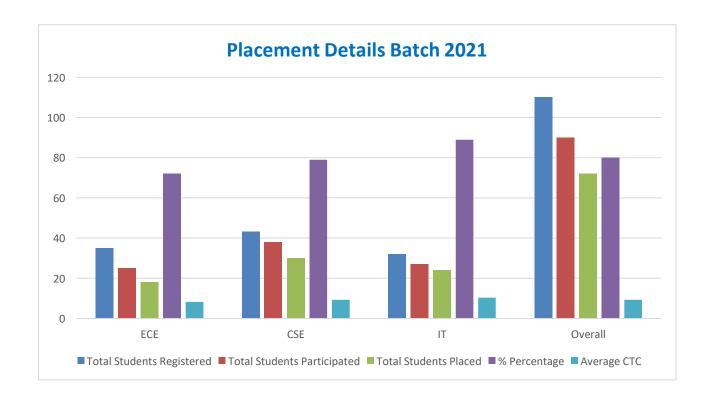
91	Ksolves India
92	Free Charge Hiring
93	Trident
94	KPIT
95	Birlasoft
96	Data Insights
97	Shipsy NON-TECH
98	Ethnus -Quest GLT
99	Intellipat Solution
100	InfoBeans
101	OneBanc

# **Batch 2021**

Branch	Total	Total	Total	%	Aver	Male	Femal
	Students	Students	Students	Placeme	age		e
	Registered	Participat	Placed	nt	CTC		
		ed			(in		
		(Approx.)			lakh		
					per		
					annum)		
Electronics &	35	25	18	72.00	8.23	14	4
Communicatio							
n							
Engineering							
Computer	43	38	30	78.94	9.25	23	7
Science &							
Engineering							
Information	32	27	24	88.88	10.30	20	4
Technology							
Total	110	90	72	80.00	9.26	57	15

- The highest package offered was 26 LPA by Qualcomm.
- An average package is **9.26** LPA

The graph given below shows the placement details for 2021 pass-out batch students:



The graph given below details the placement percentage of BTech streams:

